



# Epidemiology of COVID-19 Outbreaks/Clusters in Ireland - Weekly Report. Week 22, 2022

Weekly COVID-19 Outbreak Report for week ending 04/06/2022 Prepared by HPSC on 09/06/2022 Please note: Data are provisional

This report includes data extracted from the Computerised Infectious Disease Reporting (CIDR) on 09/06/2022 up to midnight 04/06/2022.

#### Reference dates:

Waves	Dates
Wave 1 (Week 10 - 31 2020)	01/03/2020 - 01/08/2020
Wave 2 (Week 32 - 47 2020)	02/08/2020 - 21/11/2020
Wave 3 (Week 48 2020 - Week 25 2021)	22/11/2020 - 26/06/2021
Wave 4 (Week 26 - 50 2021)	27/06/2021 - 18/12/2021
Wave 5 (Week 51 2021 onwards)	19/12/2021 onwards

The HPSC Epidemiology of COVID-19 Data Hub provides data on non-private household outbreaks. The Data Hub is updated Monday to Friday.

Regional Departments of Public Health are currently prioritising the investigation and reporting of outbreaks in settings that benefit most from public health and clinical intervention. These settings include acute hospitals, nursing homes, community hospital/long-stay units, residential institutions, other healthcare settings, vulnerable populations, special educational needs schools/classes and childcare facilities. For this reason, outbreaks in other settings may be underestimated. This report focuses on these key settings/groups.

In addition, due to the surge in case numbers in recent months, the processing time of case notifications on CIDR has increased. Outbreak cases may not yet be processed and linked to their outbreak on CIDR. Due to these delays, an interim measure has been applied whereby the higher number between aggregate and outbreak linked confirmed case numbers is used in outbreak settings (report pages 9-19).

Due to the cyber-attack on the HSE IT systems on 14/05/2021, CIDR was unavailable for the reporting of COVID-19 outbreaks from 14/05/2021 to the 28/06/2021. As a result, there has been a delay in reporting for many outbreaks on CIDR. To account for this, outbreak week for all outbreaks created between May 14<sup>th</sup> and October 9<sup>th</sup> 2021 is based on the following algorithm: earliest of 1. outbreak recognition date; 2. first reported date; 3. outbreak created date.





Outbreak week is based on outbreak created date for all outbreaks created on or before May 13<sup>th</sup> 2021, and on or after October 10<sup>th</sup> 2021.

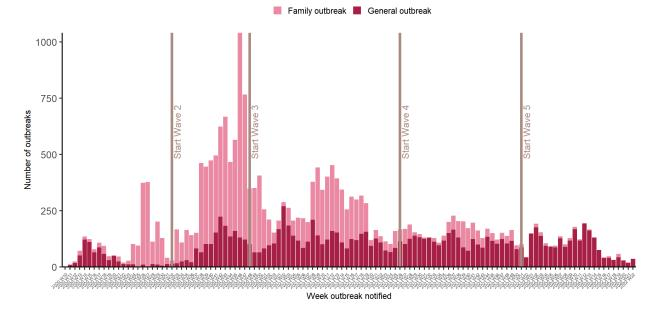
Please note COVID-19 outbreaks and cases are continuously validated/updated on CIDR.

The COVID-19 outbreak definition is available in Appendix 2 of this report and on the HPSC website.

Sincere thanks are extended to all those who are participating in the collection of data and reporting of data used in these reports. This includes the HSE COVID-19 Contact Management Programme (CMP), staff in ICU units, notifying clinicians, laboratory staff, public health doctors, nurses, surveillance scientists, microbiologists and administrative staff.







**Figure 1:** Epi-curve of COVID-19 outbreaks in all settings notified in Ireland by week of notification and outbreak type (see technical note 5, Appendix 2) to end Week 22 2022, N=23,735. Vertical lines indicate the timeline of epidemic waves of COVID-19 infection in Ireland. Second wave of infection commenced in Week 32 2020 (week beginning 02/08/2020); the third wave commenced in Week 48 2020 (week beginning 22/11/2020); the fourth wave commenced Week 51 2021 (week beginning 27/06/2021); the fifth wave commenced Week 51 2021 (week beginning 19/12/2021)). *Data source: CIDR*.





## **Key points**

**23,735** COVID-19 outbreaks have been reported in Ireland since Week 10, 2020 (Figure 1, Appendix 1).

#### Summary Wave 5 (Week 51 2021 to Week 22 2022)

**2,428** COVID-19 outbreaks have been reported from Week 51 2021 onwards and key outbreak locations are as follows:

- 373 (15.4%) were reported in hospitals
- 687 (28.3%) were reported in nursing homes
- 95 (3.9%) were reported in community hospital/long-stay units
- 758 (31.2%) were reported in residential institutions
- 168 (6.9%) were reported in 'other' healthcare services
- 115 (4.7%) were reported in schools
- 14 (0.6%) were reported in childcare facilities
- 218 (9.0%) were reported in a range of other settings

**2,220** outbreaks have been closed and **208** are open (See Appendix 1, Table A for breakdown of outbreaks by location and outbreak status. Note that it is common practice not to close private house outbreaks on CIDR due to the large volume of outbreaks in this category).

#### Summary Week 22 2022

In Week 22 2022, there were 35 COVID-19 outbreaks notified.

The overall number of outbreaks notified in Week 22 2022 increased by 14 compared to Week 21 2022. There were:

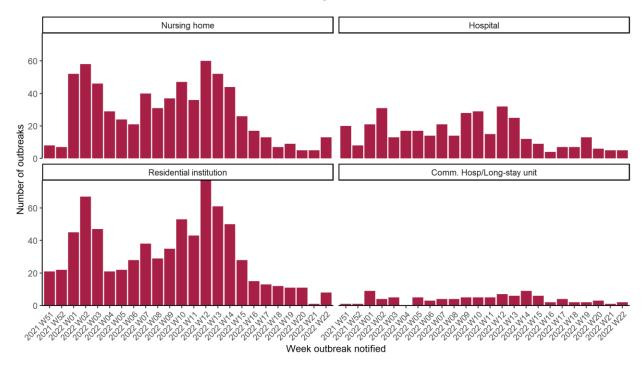
- 5 outbreaks associated with acute hospitals notified
- 13 outbreaks associated with nursing homes notified
- 2 outbreaks associated with community hospital/long-stay units notified
- 8 outbreaks associated with residential institutions notified
- 4 outbreaks associated with other healthcare services notified
- 1 outbreak associated with schools notified
- 2 outbreaks associated with a range of other settings notified
  - 1 outbreak associated with religious/other ceremonies
  - 1 outbreak associated with workplaces





# COVID-19 Outbreaks/Clusters in Residential Facilities and Hospital settings in Ireland

A summary of COVID-19 outbreaks linked to nursing homes, acute hospitals, community hospital/long-stay units, and other residential institutions is shown in Figure 2 and in the subsequent "Focus" sections, Tables 3-5 and Figures 3-5.



**Figure 2:** Epi-curve of COVID-19 outbreaks in: Acute Hospitals, Nursing Homes, Community Hospitals/Long-stay units and Residential institutions notified in Ireland by week of notification, Wave 5. *Data source: CIDR* 





**Table 1:** Number of COVID-19 outbreaks notified in Ireland by outbreak location and by week of notification Wave 5, and difference in number of outbreaks notified in Week 22 2022 compared to the previous week, N=2,428. *Data source: CIDR* 

Outbreak location	Total Week 51 2021 - Week 14 2022	2022 W15	2022 W16	2022 W17	2022 W18	2022 W19	2022 W20	2022 W21	2022 W22	Difference in number of outbreaks notified since last week	Total wave 5: Week 51 2021 - Week 22 2022
Residential institution	659	28	15	13	12	11 <sup>†</sup>	11	1	8	7	758
Hospital	317	9	4	7	7	13	6	5	5	0	373
Other healthcare service	145	5	1	4	2	3	3	1	4	3	168
Nursing home	592	26	17	13	7	9	5	5	13	8	687
Comm. Hosp/Long-stay unit	73	6	2	4	2	2	3	1	2	1	95
Other school type	18	0	0	0	0	0	0	0	0	0	18
Special education	95	0	0	0	0	0	1	0	1	1	97
Total School	113	0	0	0	0	0	1	0	1	1	115
Childcare facility	12	1	0	0	0	1	0	0	0	0	14
Other location	180	0	3	6	1	18 <sup>†</sup>	0	8*	2	-6	218
Total	2,091	75	42	47	31	57 <sup>†</sup>	29	21*	35	14	2,428

 $<sup>^*6</sup>$  outbreaks were late notifications from February 2021.  $^\dagger17$  outbreaks were late notifications from Dec 2020 to Feb 2021 (residential institution n=1; other locations n=16)





**Table 2A**: Number of COVID-19 outbreaks by outbreak location and HSE-Area notified in Ireland, Wave 5. N=2,428. *Data source: CIDR* 

Outbreak location	HSE E	HSE M	HSE MW	HSE NE	HSE NW	HSE SE	HSE S	HSE W	Total
Nursing home	231	46	68	65	30	73	84	90	687
Residential institution	221	40	84	122	68	95	89	39	758
Hospital	166	5	32	49	38	16	23	44	373
Other healthcare service	16	3	29	30	6	16	44	24	168
Comm. Hosp/Long-stay unit	8	0	14	1	20	15	29	8	95
Other school type	12	0	1	2	1	0	2	0	18
Special education	20	3	21	8	7	7	26	5	97
Total School	32	3	22	10	8	7	28	5	115
Childcare facility	1	1	1	1	3	1	4	2	14
Other location	9	1	43	31	8	2	40	84	218
Total	684	99	293	309	181	225	341	296	2,428

**Table 2B:** Number of COVID-19 outbreaks by outbreak location and HSE-Area notified in Ireland during Week 22 2022, N=35. *Data source: CIDR* 

Outbreak location	HSE E	HSE M	HSE MW	HSE NE	HSE NW	HSE SE	HSE S	HSE W	Total
Hospital	1	0	1	2	0	0	1	0	5
Nursing home	6	1	0	0	0	0	3	3	13
Comm. Hosp/Long-stay unit	0	0	0	0	0	1	1	0	2
Residential institution	0	0	0	1	0	3	4	0	8
Other healthcare service	0	0	0	2	0	1	1	0	4
Other school type	0	0	0	0	0	0	0	0	0
Special education	0	0	0	0	0	0	0	1	1
Total School	0	0	0	0	0	0	0	1	1
Childcare facility	0	0	0	0	0	0	0	0	0
Other location	0	0	0	2	0	0	0	0	2
Total	7	1	1	7	0	5	10	4	35

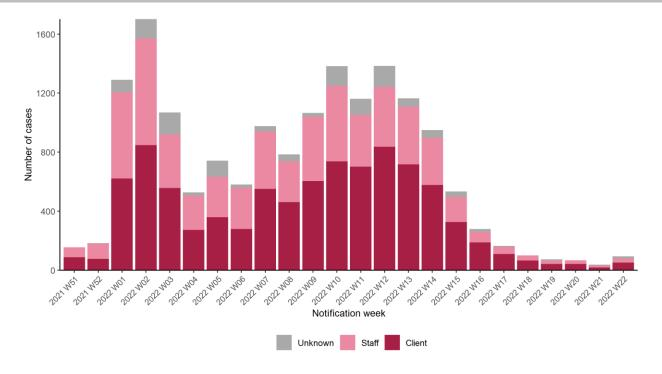




#### Focus on COVID-19 Outbreaks in Nursing Homes and Community Hospitals

**Table 3:** Number of COVID-19 outbreaks and laboratory confirmed cases<sup>1</sup>. in nursing homes and community hospital/long-stay units in Ireland, Wave 5. *Data source: CIDR* 

Outbreak location	Total number of outbreaks week 22	Range in number of confirmed cases# week 22	Total number of outbreaks since start wave 5	Total number of open outbreaks	Range in number of confirmed cases# in open outbreaks
Nursing home	13	2 - 9	687	62	0 - 47
Comm. Hosp/Long-stay unit	2	2 - 7	95	14	0 - 24
Total	15	2 - 9	782	76	0 - 47



**Figure 3:** Epi-curve of confirmed COVID-19 cases linked to outbreaks in nursing homes and community hospital/long-stay units by staff/client status and date of notification, Wave 5. *Data source: CIDR* 

\_

<sup>&</sup>lt;sup>1</sup> Note re Tables 3-8. Due to delays in linkage of outbreak cases as a result of the recent surge, an interim measure has been applied whereby the higher number between aggregate and outbreak linked confirmed case numbers is used. #n/a is used where there were no outbreaks in a category or where there are no confirmed cases currently linked to any outbreak in that category (see technical note 6, Appendix 2)

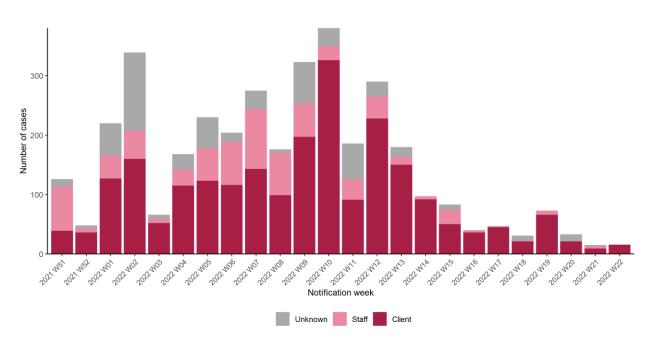




## Focus on COVID-19 Outbreaks in Acute Hospitals

**Table 4:** Number of COVID-19 outbreaks and laboratory confirmed cases in acute hospital settings in Ireland, Wave 5. *Data source: CIDR* 

Outbreak location	Total number of outbreaks week 22	Range in number of confirmed cases# week 22	Total number of outbreaks since start wave 5	Total number of open outbreaks	Range in number of confirmed cases# in open outbreaks
Hospital	5	2 - 6	373	35	2 - 30



**Figure 4:** Epi-curve of confirmed COVID-19 cases linked to outbreaks in hospitals by staff/client status and date of notification, Wave 5. *Data source: CIDR* 





# Focus on COVID-19 Outbreaks in Residential Institutions (please see footnote<sup>2</sup>)

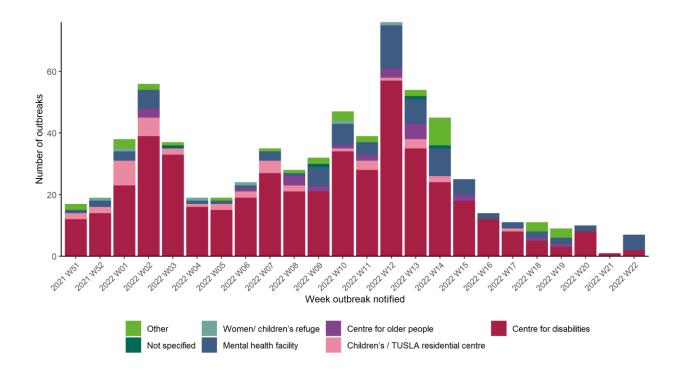
**Table 5:** Number of COVID-19 outbreaks and laboratory confirmed cases in residential institutions in Ireland, Wave 5. *Data source: CIDR* 

Type of residential facility	Total number of outbreaks week 22	Range in number of confirmed cases# week 22	Total number of outbreaks since start wave 5	Total number of open outbreaks	Range in number of confirmed cases# in open outbreaks
Mental health facility	5	2 - 6	87	16	2 - 43
Centre for disabilities	2	3 - 3	475	31	0 - 11
Centre for older people	0	0	24	2	2 - 25
Children's / TUSLA residential centre	0	0	42	1	2
Not specified	0	0	4	0	0
Other	0	0	35	2	3 - 3
Women/ children's refuge	0	0	6	0	0
Total	7	2 - 6	673	52	0 - 43

<sup>&</sup>lt;sup>2</sup> This section focuses on the following residential settings: Centres for disabilities, Centres for older people, Children's/TUSLA residential centres and mental health facilities. Homeless services, addiction services, direct provision centres and prisons are reported in the Focus on Vulnerable Populations section.







**Figure 5:** Number of COVID-19 outbreaks in residential institutions by type of residential institution in Ireland, Wave 5. *Data source: CIDR* 

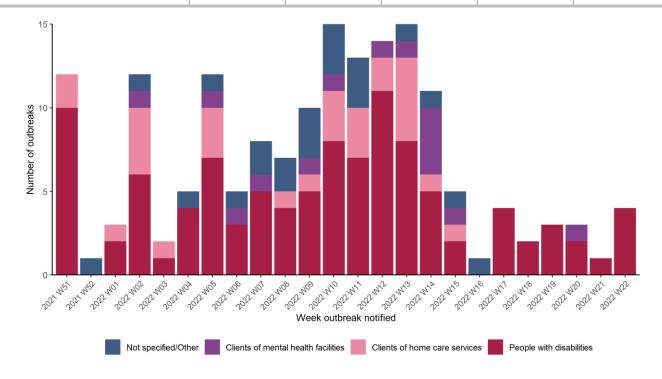




### Focus on COVID-19 Outbreaks associated with Other Healthcare Settings

**Table 6:** Number of COVID-19 outbreaks and laboratory confirmed cases associated with other healthcare settings in Ireland, Wave 5. *Data source: CIDR* 

Outbreak location	Total number of outbreaks week 22	Range in number of confirmed cases# week 22	Total number of outbreaks since start wave 5	Total number of open outbreaks	Range in number of confirmed cases# in open outbreaks
People with disabilities	4	2 - 3	104	10	2 - 10
Clients of home care services	0	0	28	0	0
Not specified/Other	0	0	22	1	4
Clients of mental health facilities	0	0	14	0	0
Total	4	2 - 3	168	11	2 - 10



**Figure 6:** Number of COVID-19 outbreaks in 'Other healthcare' settings by type of setting in Ireland, Wave 5. *Data source: CIDR* 





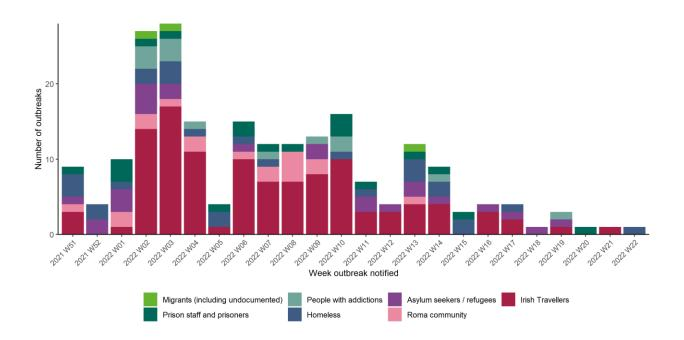
# Focus on COVID-19 Outbreaks associated Other Vulnerable Populations

**Table 7:** Number of COVID-19 outbreaks and laboratory confirmed cases in settings involving vulnerable populations, including: the Irish Traveller community; Roma community; asylum seekers/refugees; migrants (including undocumented); the homeless; people with addictions and; prison staff/prisoners in Ireland, Wave 5. *Data source: CIDR* 

Vulnerable populations	Total number of outbreaks week 22	Range in number of confirmed cases# week 22	Total number of outbreaks since start wave 5	Total number of open outbreaks	Range in number of confirmed cases# in open outbreaks
Homeless	1	3	27	1	3
Asylum seekers / refugees	0	0	25	3	2 - 24
Irish Travellers	0	0	110	17	2 - 14
Migrants (including undocumented)	0	0	3	0	0
People with addictions	0	0	13	0	0
Prison staff and prisoners	0	0	19	6	21 - 88
Roma community	0	0	18	1	2
Total	1	3	215	28	2 - 88







**Figure 7:** Number of COVID-19 outbreaks associated with other vulnerable populations in Ireland, Wave 5. *Data source: CIDR* 

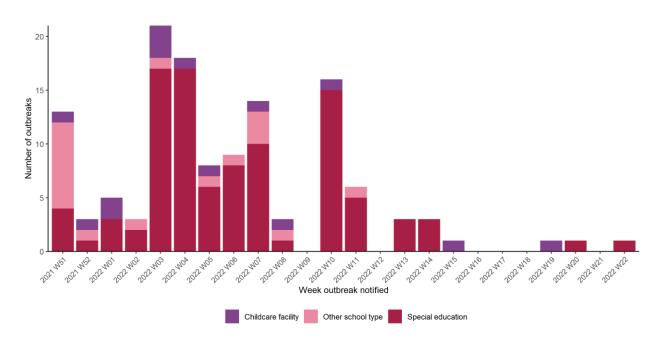




# Focus on COVID-19 Outbreaks associated with School Children (+/- staff), and Childcare Facilities

**Table 8:** Number of COVID-19 outbreaks and laboratory confirmed cases associated with school children (+/- staff) and childcare facilities in Ireland, Wave 5. *Data source: CIDR* 

Type of educational facility	Total number of outbreaks week 22	Range in number of confirmed cases# week 22	Total number of outbreaks since start wave 5	Total number of open outbreaks	Range in number of confirmed cases# in open outbreaks
Special education	1	2	97	1	2
Childcare facility	0	0	14	0	0
Other school type	0	0	18	0	0
Total	1	2	129	1	2



**Figure 8:** Number of COVID-19 outbreaks in school and childcare facility settings in Ireland, Wave 5. *Data source: CIDR* 





# **Appendices**

# **Appendix 1**

**Table A:** Number of COVID-19 outbreaks notified in Ireland by outbreak location and closure status from Week 10 2022 to Week 22, 2022, N=23,735. *Data source: CIDR* 

Outbreak location	Closed	Open	Total
Comm. Hosp/Long-stay unit	182	14	196
Hospital	953	36	989
Nursing home	1,374	62	1,436
Other healthcare service	484	11	495
Residential institution	1,625	64	1,689
Childcare facility	653	0	653
School	1,387	2	1,389
University/College	68	0	68
Workplace	1,265	1	1,266
Travel related	265	13	278
Guest house / B and B	14	0	14
Hotel	111	0	111
Public house	117	0	117
Restaurant / Cafe	223	0	223
Other recreation activity	29	0	29
Sporting activity/fitness	95	0	95
Social gathering	284	5	289
Religious/Other ceremony	138	6	144
Extended family	807	147	954
Community outbreak	527	3	530
Personal grooming service	48	0	48
Transport	66	1	67
Retail outlet	388	0	388
Private house	6,701	5,514	12,215





Outbreak location	Closed	Open	Total
Other	42	1	43
Unknown	5	0	5
Not Specified	4	0	4
Total	17,855	5,880	23,735





#### **Appendix 2**

#### **Technical Notes**

- 1. Data are based on statutory notifications and were extracted from the National Computerised Infectious Disease Reporting (CIDR) system. Data are provisional and subject to ongoing review, validation and update. As a result, figures in this report may differ from previously published figures.
- 2. For surveillance purposes, the following COVID-19 outbreak definition is used for notifying **Confirmed**<sup>3</sup> COVID-19 outbreaks/clusters:
- There is a cluster/outbreak, with two or more cases of laboratory confirmed COVID-19 infection regardless of symptom status. This includes cases with symptoms and cases who are asymptomatic.

OR

- There is a cluster/outbreak, with two or more cases of illness with symptoms consistent with COVID-19 infection (as per the COVID-19 case definition), and at least one person is a confirmed case of COVID-19.
- 3. This report includes confirmed and suspected COVID-19 outbreaks.
- 4. An "Open" or "Closed" outbreak is defined as an outbreak where the outbreak status is "Open" or "Closed" on CIDR. In order to declare an outbreak "Closed" the outbreak location should not have experienced any new cases of infection which meet the case definition for a period of 28 days (two incubation periods).
- 5. Outbreak type (family/general) indicates whether an outbreak is confined to a family (family outbreak) or affects members of more than one household (general outbreak).
- 6. The "range in number of cases" presented in Tables 3 to 8 is based on laboratory confirmed cases linked to an outbreak in CIDR. The priority is to notify outbreaks to CIDR in a timely fashion and, while every effort is made to link cases to outbreaks as quickly as possible, there can sometimes be a delay in linking cases to the outbreak. Ranges in number of cases that include "0" include outbreaks that currently have no linked cases. Data in CIDR are continuously reviewed and updated and this includes the identification and linking of outbreak-associated cases.

<sup>&</sup>lt;sup>3</sup> From September 21<sup>st</sup> 2020, suspected COVID outbreaks should be reported with the disease category 'Acute Respiratory Infection (ARI)'. If one or more cases linked to the outbreak are subsequently confirmed as COVID-19, the ARI outbreak should be reclassified to being a COVID-19 outbreak. Outbreaks of suspected COVID-19 which were notified before September 21<sup>st</sup> 2020, and met the previous COVID-19 outbreak definition should remain as COVID-19 outbreaks on CIDR. The COVID-19 case definition is detailed on the HPSC website